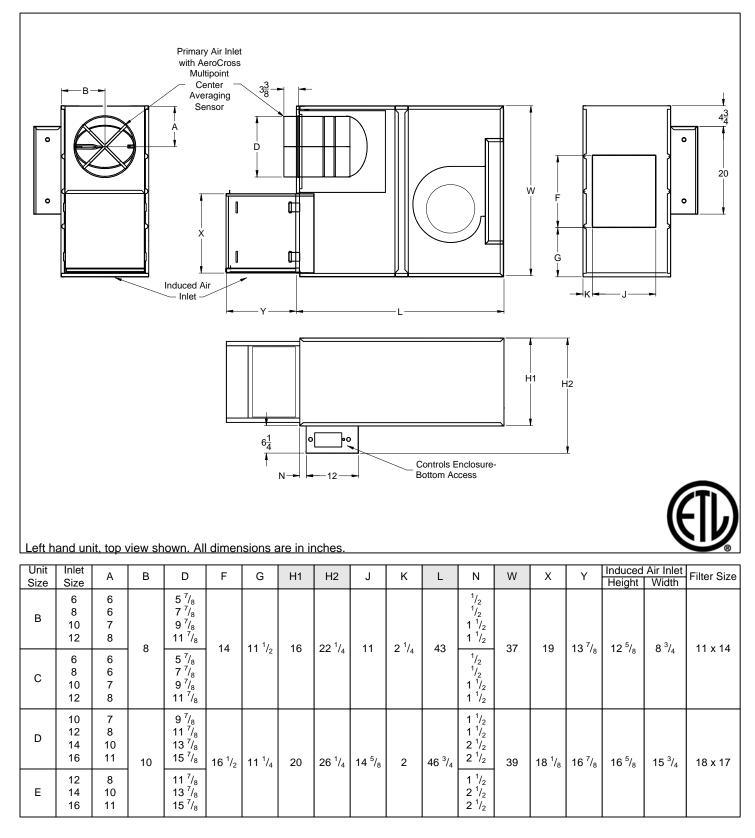


07-23-13

ATFS-F Fantom IQ[™] with Bottom Control Panel

Ultra Quiet Fan Powered Terminal, Series Flow Direct Digital Control, Pressure Independent



Motor Amperage Ratings

Unit	Motor	120/1/60	208/240/1/60	277/1/60
Size	hp	FLA	FLA	FLA
B	¹ / ₆	2.3	0.9	0.8
C	¹ / ₄	4.0	1.8	1.4
D	¹ / ₃	8.5	3.6	3.0
E	³ / ₄	8.6	4.2	4.5

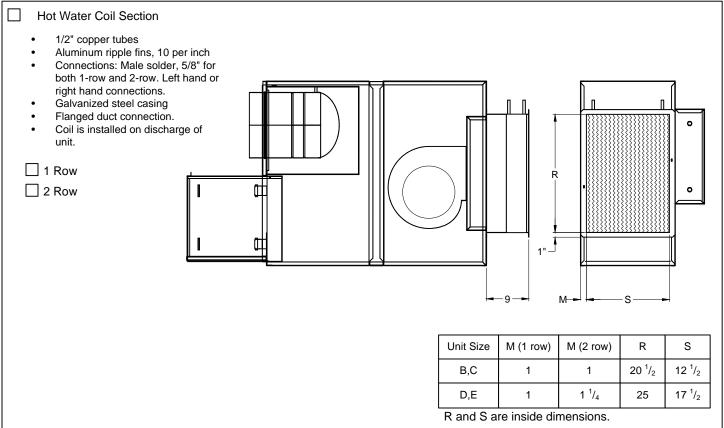
FLA = Full Load Amperage, as tested in accordance with UL 1995

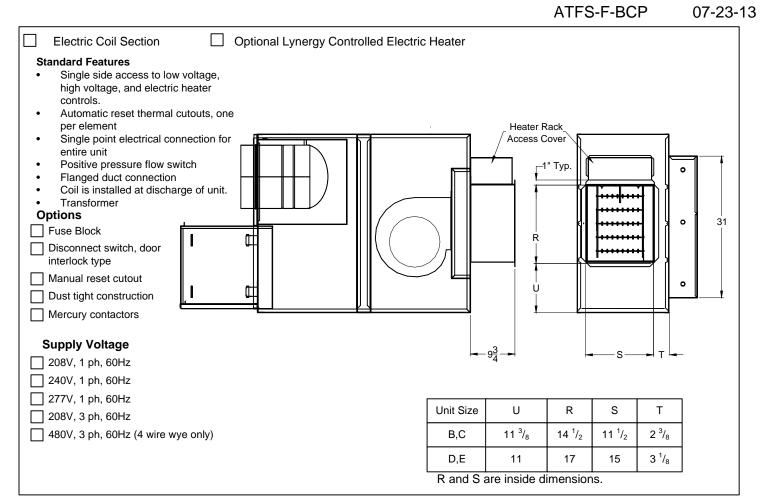
All fan motors are single phase, same voltage as electric coil (when supplied), with exception that 277V motors are used with 480V, 3 phase coils (4 wire wye).

Accessories (Optional)

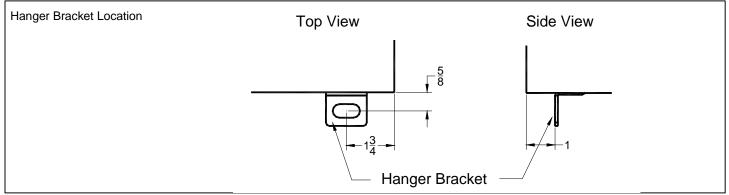
Check 🗹 if provided.	
Induced Air Filter, 1" thick, disposable construction type.	1" Fiberglass Liner
Fan disconnect switch (not available on units with optional electric coils.)	1/2" EcoShield Liner
Fan unit fusing	1/2" EcoShield Liner (Foil Face)
Cam Latch for Access Door	1" EcoShield Liner
Hanger Brackets	1" EcoShield Liner (Foil Face)
□	Fibre Free Liner
	SteriLoc Liner

Accessories (Optional)





Accessories (Optional)



General Description

- Heavy steel casing, with leak resistant construction.
- Dual density insulation, coated to prevent air erosion, meet requirements of NFPA 90A and UL 181.
- Energy efficient fan motor, permanent split capacitor type, mounted in vibration isolators.
- Adjustable SCR fan speed control with minimum voltage stop.
- Patent-pending FAST[™] attenuator system that greatly reduces radiated sound power levels. The FAST[™] attenuator ships assembled inside the casing, pulls out easily and snaps into place for operation.
- Top and bottom access panels can be removed for service.
- Multipoint, center averaging velocity sensor.
- Primary air flow balancing connections.

- Pressure independent primary flow control.
- Single point electrical connections.
- Rectangular discharge opening is designed for flanged duct connections.
- Electronic proportional room thermostat with adjustable setpoints for temperature and airflow is included with unit.
- Minimum and maximum airflow adjustments are made at the thermostat, using a digital voltmeter.

This submittal is meant to demonstrate general dimensions of this product. The drawings are not meant to detail every aspect of the product. Drawings are not to scale. Titus

reserves the right to make changes without written notice.